Table of Contents

# Denials of Social Security Disability Insurance (SSDI) and Supplemental Security Income (SSI)

Para ver este artículo en español por favor <u>visite aquí</u>. (To view this article in Spanish, <u>visit here.</u>)

# Denials of Social Security Disability Insurance (SSDI) and Supplemental Security Income (SSI)

Social Security offices are once again offering in-person services for people without an appointment, as well as in-person appointments. They strongly encourage patrons to go online or call and schedule an appointment in advance to ensure timely assistance, as some offices may have adjusted schedules or be open by appointment only. To keep up to date with what is going on at the Social Security Administration (SSA) in light of the ongoing COVID-19 pandemic, use this link: <a href="https://www.ssa.gov/coronavirus/">https://www.ssa.gov/coronavirus/</a>

## IMPORTANT: IF YOUR APPLICATION FOR SOCIAL SECURITY BENEFITS WAS DENIED, YOU MUST MEET THE APPEAL DEADLINE.

Generally, you have 60 days after you receive the notice of the SSA's decision to ask for any type of appeal.

You may appeal online. See Social Security Administration's "Appeal A Decision" at this link: <a href="https://www.ssa.gov/benefits/disability/appeal.html">https://www.ssa.gov/benefits/disability/appeal.html</a>

You may also call your local SSA office to get the appeal forms mailed to you. Use your zip code to find your local SSA office contact information here: https://secure.ssa.gov/ICON/main.jsp

#### \*\*\* PLEASE NOTE: Calling SSA does NOT preserve your appeal\*\*

# After initiating a claim, there are three levels of appeal which must be pursued in this order:

- 1. If your initial claim is denied, you may request Reconsideration: You have 60 days to request the reconsideration from the date you are notified by the Social Security Administration (SSA) your application was denied. Social Security assumes you received the notification no more than 5 days after the date printed on the notice.
- 2. If your request for reconsideration is denied, you may request a Hearing by an Administrative Law Judge (ALJ): You have 60 days to request a hearing from when you are notified by the Social Security Administration (SSA) your request for reconsideration was denied. Once again, Social Security assumes you received the notification no more than 5 days after the date printed on the notice.
- 3. If the ALJ denies your claim after a hearing, you may request a Review by the Appeals Council: You have 60 days to request this review from when you are notified by the Social Security Administration (SSA) the ALJ made an unfavorable decision. Once more, Social Security assumes you received the notification no more than 5 days after the date printed on the notice.

Detailed instructions are provided below on how to appeal at each of these levels. In order to file your appeal, you will need to have the following documents and information:

- Your name, Date of Birth, Social Security Number, telephone number, address
- The most recent denial notice with the date of the denial
- List of prescription medications you take with the prescribing doctor's name

• List of any medical providers (name, address, and phone number) you have seen since your last appeal or since you applied, including the dates of your first, last and upcoming appointments.

#### I. RECONSIDERATION

Reconsideration is the first stage of the Supplemental Security Income (SSI) or Social Security Disability Insurance (SSDI) appeals process. Reconsideration is a complete review of your claim by someone who did not take part in the first decision. Social Security will look at all the evidence submitted when the original decision was made, plus any new evidence you submit.

#### **How to request Reconsideration**

You must request Reconsideration no later than sixty (60) days from the date you receive your initial denial notice. The date of your denial will always be listed in the upper-right corner of your denial notice. The Social Security Administration (SSA) assumes you received the notice no more than 5 days after the date printed on the notice. SSA prefers individuals to appeal online, via SSA's website at <a href="Appeal A Decision">Appeal A Decision</a>. You may also call your local SSA office and request they mail you the appeal forms. You may find your local office by using your zip code here: https://secure.ssa.gov/ICON/main.jsp or calling 1-800-772-1213.

# \*\*Calling SSA to request the forms DOES NOT preserve your appeal. ONLY FILING THE FORMS will preserve your appeal\*\*

If you are requesting Reconsideration after the 60-day deadline, you must show Social Security you have a good cause for filing late. You must write an extra statement (called a "good cause statement") explaining the reason you did not request Reconsideration within 60 days. If SSA determines you did not have good cause for filing late, you can appeal that decision. The same appeal deadlines apply. If you do not want to appeal SSA's decision about whether you had good cause for filing late, then you would have to reapply for benefits. If you reapply, you should use the same "onset date" (the date you became disabled and no longer able to work) you used in your previous application and request the previous application be re-opened, which could potentially override SSA's decision about filing late.

#### To request Reconsideration, follow these steps:

1. On the Appeal a Decision page, click on the Reconsideration tab, pictured below.

Hearings and Appeals Process.



2. On the expanded tab, click on the "Request Medical Reconsideration" button, pictured below.

#### Reconsideration

## Request a Reconsideration Online for a Medical D

If your disability claim was recently denied for medical reasons, appeal online.

A reconsideration is a complete review of your claim by someor part in the first determination. We will look at all the evidence s the original determination, plus any new evidence.

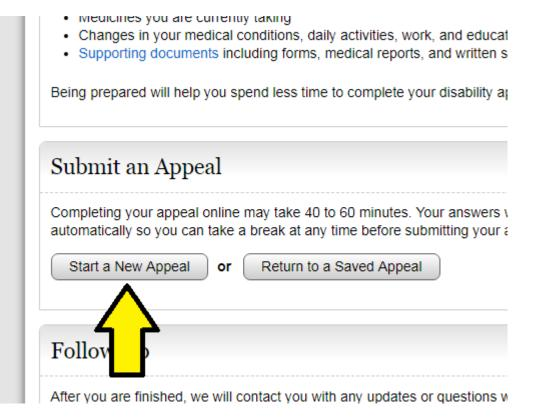
Request Medical Reconsideration



Continue Request for Medical Reconsideration You Started

## Request a Reconsideration Online for a Non-Medi Determination

3. Clicking on the Request Medical Reconsideration button will launch a new page. Click on the "Start a New Appeal" button. Please be advised, the process will require certain personal information including your Social Security Number and may take up to sixty (60) minutes to complete.



- 4. Complete the appeal form to the best of your ability, making sure to answer all questions as completely and accurately as possible.
- 5. When you complete your appeal, you will be offered the opportunity to print or save a receipt or confirmation page, MAKE SURE TO PRINT AND/OR SAVE A COPY OF YOUR RECEIPT!!! This will be exceptionally useful in case SSA misplaces your appeal application. Keep the copy of your receipt safe and in a secure place.

#### II. ADMINISTRATIVE LAW JUDGE (ALJ) HEARING

If your claim for Supplemental Security Income (SSI) or Social Security Disability Insurance (SSDI) was denied at the Reconsideration step, you can appeal the Reconsideration decision and request a hearing before an Administrative Law Judge (ALJ). The ALJ hearing is the second stage of the appeals process.

The ALJ Hearing can either be in person, by telephone or via video-teleconference. You have the right to request an in-person hearing instead of a phone or video

hearing, though this may result in additional delay. You and your representative, if you have one, may look at evidence in the case file the Social Security Administration (SSA) used to deny your application and submit new evidence. It is extremely important you submit any additional evidence you want the ALJ to consider as soon as possible.

During the hearing, the ALJ will explain the issues in your case and may question you and any witnesses you bring to the hearing. The ALJ may also ask experts, such as doctors or vocational experts, to come to the hearing to testify. You will be required to answer all questions under oath and, although the hearing is informal, your audio will be recorded (they record the audio regardless of whether you appear in person, via video teleconference, or by telephone). You will also have the opportunity to ask witnesses any questions and submit evidence during the hearing.

After your hearing, the ALJ issues a written decision after studying all the evidence. The ALJ will send you and your representative, if you have one, a copy of the decision or dismissal order.

#### How to request a Hearing by an Administrative Law Judge (ALJ)

You must request an ALJ Hearing within sixty (60) days from the date of your reconsideration denial notice. The date of your denial will always be listed in the upper-right corner of your denial notice. The Social Security Administration (SSA) prefers individuals to appeal online, via SSA's at <a href="Appeal A Decision">Appeal A Decision</a>. You may also call your local SSA office and request that they mail you the appeal forms. You may find your local office by using your zip code here <a href="https://secure.ssa.gov/ICON/main.jsp">https://secure.ssa.gov/ICON/main.jsp</a> or by calling 1-800-772-1213.

If you are requesting an ALJ Hearing beyond the 60-day deadline, you must write a good cause statement explaining why you did not request an ALJ hearing within 60 days. If the ALJ determines you did not have good cause for filing late, you can appeal that decision. The same appeal deadlines apply. If you do not want to appeal SSA's decision about whether you had good cause for filing late, then you would have to reapply for benefits. If you reapply, you should use the same "onset date" (the date you became disabled) you used in your previous application and request the previous application be "re-opened."

#### If you are applying for an ALJ Hearing, follow these steps:

1. On the Appeal a Decision page, click on the "Hearing by an Administrative Law Judge" tab, pictured below.

,

To learn more about each appeal level, visit Information Ab Hearings and Appeals Process.



You can also file an appeal by calling our toll-free number,

2. On the expanded tab, click on the "Request Medical Hearing" button, pictured below.

#### Hearing by an Administrative Law Judge

## Request a Hearing for a Medical Determination Online

A hearing is conducted by an administrative law judge who had no par original determination or the reconsideration of your case. The hearing held within the determination of your home. If you disagree with the determination at the reconstruction level, you may request a hearing online.

Request Medical Hearing

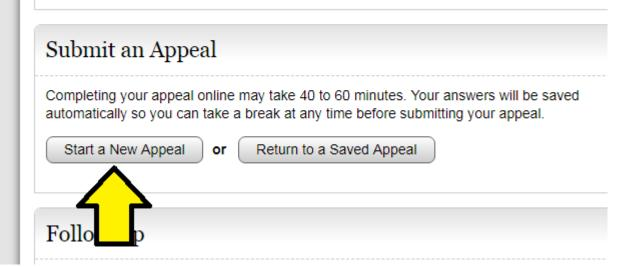
Continue Medical Hearing Request You St

### Request a Hearing for a Non-Medical Determination Or

3. Clicking on the Request Medical Appeal button will launch a new page. Click on the "Start a New Appeal" button. Please be advised, the process will require certain personal information including your Social Security Number and may take up to sixty (60) minutes to complete.

- Medicines you are currently taking
- · Changes in your medical conditions, daily activities, work, and education
- Supporting documents including forms, medical reports, and written statements

Being prepared will help you spend less time to complete your disability appeal online.



- 4. Complete the appeal application to the best of your ability, making sure to answer all questions as completely and accurately as possible.
- 5. When you complete your appeal, MAKE SURE TO PRINT AND/OR SAVE A COPY OF YOUR RECEIPT!!! This will be exceptionally useful in case, for whatever reason, SSA misplaces the appeal application. Keep it safe and in a secure place.

#### III. APPEALS COUNCIL REVIEW

If you disagree with the ALJ's hearing decision, the next step in the appeals process is to Request Review by the Appeals Council. The Appeals Council looks at all requests for review but it may deny a request if it believes the hearing decision was correct.

If the Appeals Council decides to review your case, it will either decide your case itself or return it to an ALJ for further review. When the Appeals Council reviews your case, it may consider any of the issues considered by the ALJ including those issues which were favorably decided in your case. You will receive a copy of the Appeals Council's final action on your case.

#### How to Request Review by the Appeals Council

You must request an Appeals Council Review within sixty (60) days from the date of your ALJ Hearing denial notice. The date of your denial will always be listed in the upper-right corner of your denial notice. The Social Security Administration (SSA) prefers individuals appeal online, via SSA's at <u>Appeal A Decision</u>. You may also file a request for review on paper using <u>this form</u>. You can drop off the form at your local Social Security Office, or send it to the Appeals Council via certified mail, return receipt, to 5107 Leesburg Pike, Falls Church, VA 22041. You may find the request form online at www.ssa.gov.

If you are requesting an Appeals Council Review beyond the 60-day deadline, you must write a good cause statement explaining why you did not request Appeals Council review within 60 days.

#### If you are applying for an Appeals Council Review, follow these steps:

1. On the Appeal a Decision page, click on the "Request for Review by the Appeals Council" tab, pictured below.

J 11

#### Reconsideration

Hearing by an Administrative Law Judge

Request for Review by the Appeals Council



#### **Federal Court review**

You can also file an appeal by calling our toll-free number, **1-800 800-325-0778**) or contacting your local Social Security office.

2. On the expanded tab, click on the "Request Appeals Council Review" button, pictured below.

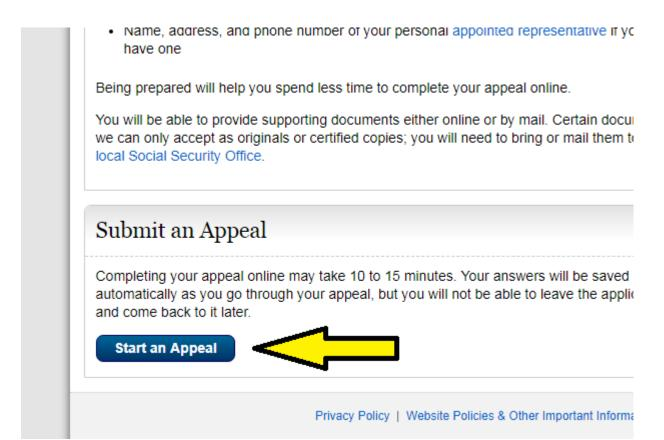
# Request an Appeals Council review of a decision or dismissal made by an administrative law judge

The Appeals Council looks at all requests for review, but it may deny a request if it believes the hearing decision was supported and in accordance with social security law and regulations. If the Appeals Council decides to review your case, it will either decide your case itself or return it to an administrative law judge for further review. If you disagree with the hearing decision, you may request a review by Social Security's Appeals Council online.

**Request Appeals Council Review** 



3. Clicking on the Request Appeals Council Review button will launch a new page. Click on the "Start an Appeal" button. Please be advised, the process will require certain personal information including your Social Security Number and may take up to fifteen (15) minutes to complete.



4. Complete the appeal form to the best of your ability, making sure to answer all questions as completely and accurately as possible.

When you complete your appeal you will be given the option to print a receipt or confirmation page, MAKE SURE TO PRINT AND/OR SAVE A COPY OF YOUR RECEIPT!!! Keep it safe and in a secure place.

#### IV. FEDERAL DISTRICT COURT

If the Appeals Council denies your request for review, you may appeal by filing a case in federal district court. This article does not cover the district court process.

Filing a district court appeal is more complex than the prior levels of appeal, so you may wish to consult with an attorney if you decide to pursue this step.

Last	Rev	riewed	l: Oc	tober	2022
------	-----	--------	-------	-------	------

Last updated on February 08, 2023.

Supplemental Security Income (SSI)

Print

Print

Table of Contents

**NEWS** 

News & publications

More News

August 19, 2025

General Information for Filing an Article 7-D Petition

Para ver este artículo en español por favor visite aquí. (To view this article...

Read More about General Information for Filing an Article 7-D Petition

February 14, 2025

Total and Permanent Disability Discharge for Federal Student Loans

LawNY®'s consumer unit discusses Total and Permanent Disability (TPD)...

Read More about Total and Permanent Disability Discharge for Federal Student Loans

PDF downloaded from https://www.lawny.org/node/364/denials-social-security-disability-insurance-ssdi-and-supplemental-security-income-ssi